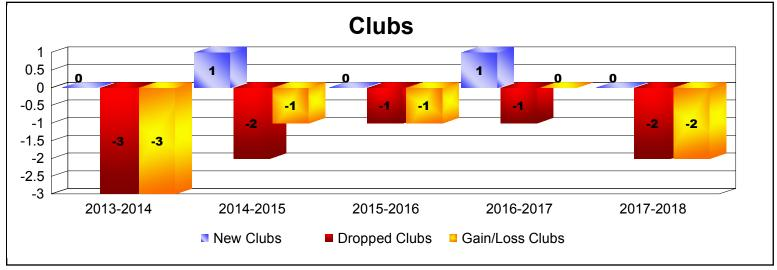
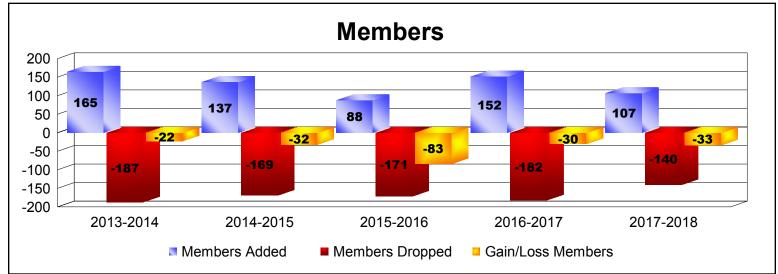
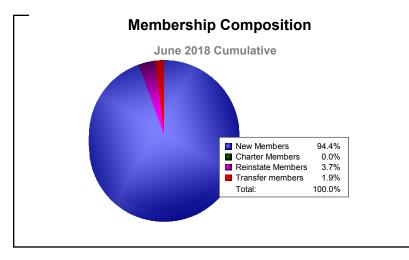
District 18 O

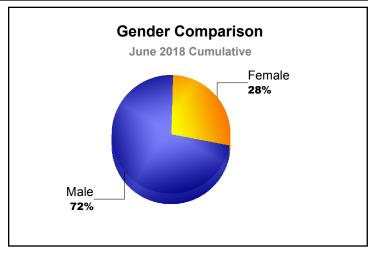
As of June 2018 Cumulative

Year	New Clubs	Dropped Clubs	Gain/ Loss Clubs	New Members	Charter Members	Reinstate Members	Transfer Members	Total Member Added	Total Members Dropped	Gain/ Loss Members
2013-2014	0	-3	-3	135	6	17	7	165	-187	-22
2014-2015	1	-2	-1	92	28	8	9	137	-169	-32
2015-2016	0	-1	-1	85	0	3	0	88	-171	-83
2016-2017	1	-1	0	112	30	9	1	152	-182	-30
2017-2018	0	-2	-2	101	0	4	2	107	-140	-33
Average	0	-2	-1	105	13	8	4	130	-170	-40









MBR0065 Page 1 of 1 8/27/2018 9:25:00AM